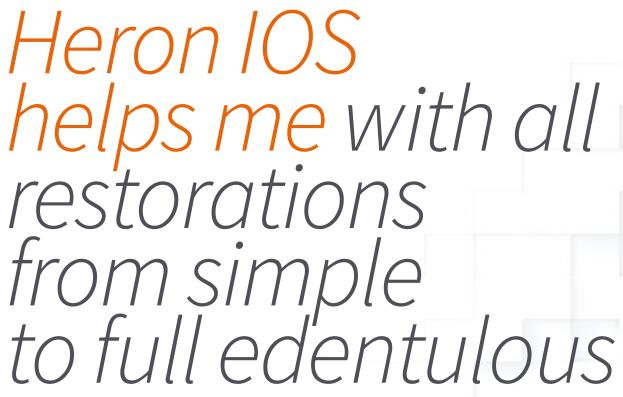
SIMPLE WITH MY HERON IOS





MINUTES TO SCAN





Dr. Shaheen Upton DDS, DMD Elite Dental Alliance member

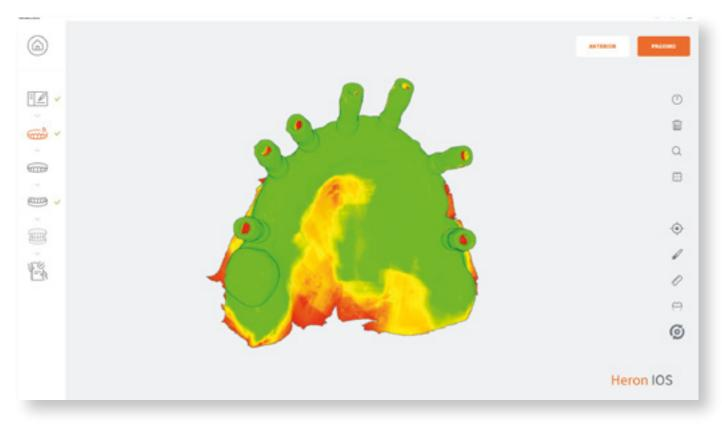
Thanks to its intuitiveness and simplicity, Heron IOS is a scanner adapted to both experts and new users, allowing them to face everyday situations in the dental clinic.

Its "2 click to start, 2 minutes to scan, 2 seconds to check" method helps the practician start their day quickly and focus more on the patient. Simply scan is key for a smooth transition to digital dentistry.

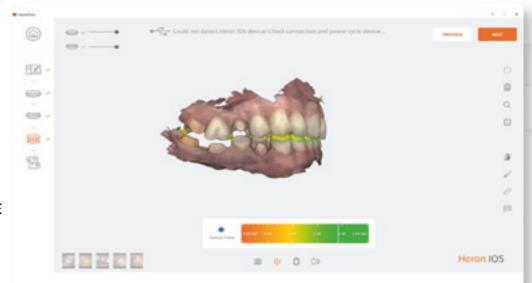
3DiscClinic Software guides and reassures me on my scans, even for Severe cases. With a comprehensive set of digital tools, 3DiscClinic guides the dentist through an optimal impression-taking process reassuring the dentist

Adolfo Coelho de Oliveira Lopes, DDS, MSc, PhD

With a comprehensive set of digital tools, **3DiscClinic** guides the dentist through an optimal impression-taking process, reassuring the dentist in everyday use and guaranteeing patient comfort and precision restorations, from simple restorations to the most severe cases.

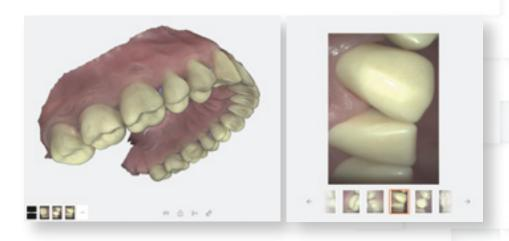






OCCLUSAL CLEARANCE

This tool helps you check the clearance before exporting the case in order to help you treat your crown and bridge patients in an effective and predictable manner.



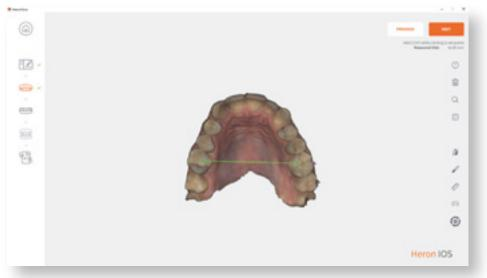
LIVE VIEW SCREENSHOT

The Live View Screenshot tool enables you to take screenshots during the scanning process, to be included in the Case Review and final Export, allowing you to pinpoint problem areas and monitor treatment progress. It also provides valuable information to technicians on tooth texture, margin definitions, etc..

UNDERCUT TOOL

It helps you to verify and determine the quality of your preparation so as to ensure an ideal fit for the restoration





MEASUREMENT TOOL

This tool helps you measure distance between two points accurately. It can be used for orthodontic treatment:

- initial diagnosis
- Treatment planning
- Monitoring treatment progress
- Appraisal of treatment result

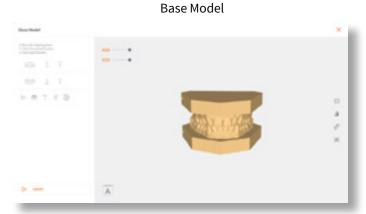




MODEL STUDIO

"Model Studio" tool utilizes
Al technology to quickly
generate dental models
within minutes through a
user-friendly workflow.
These STL models are
automatically produced
from 3DISC scans with just
one click.

Users have the choice between



Filled Model



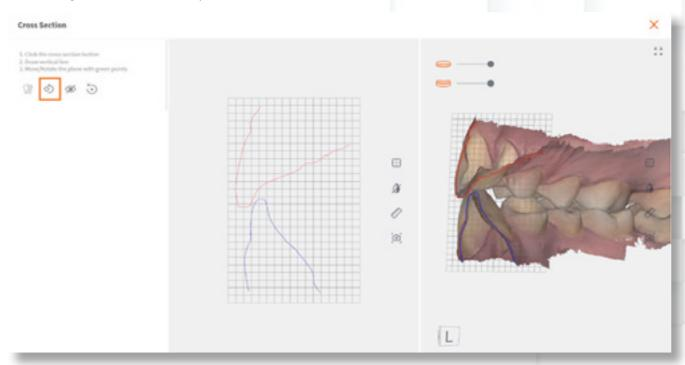


CROSS SECTION TOOL

Enlarge the 2D image by clicking the "maximize icon" located in the top-right corner of the 2D image. This action will display the 2D and 3D images side by side.



Various tools on the cross-section bar are designed to enhance your 3D view by allowing you to cut the model along the cross-section line you have drawn.







Fly^{AI} is an incredible tool. It enables smoother scanning by excluding non-essential elements, like lips, bucal muscosa, gloves or other instruments, from the scan. This greatly improves the scanning experience and results in cleaner final files. With Fly^{AI} scanning becomes more effortless than ever!

Dr.Adolfo Lopes



The new AI feature integrated into ovo facilitates the scanning process and improves the speed of day-to-day scanning. The experience with the new Fly^{AI} will be seamless even for beginners in digital dentistry.

Dr.Alberto Mori



After almost two years of using the intraoral scanner Heron 3DISC, the implementation of Fly^{AI} in the software has been a game changer. The program is incredibly sophisticated, allowing for lightning fast, error free and precise scanning. Overall, I 'm thoroughly impressed, and I can confidently say that Fly^{AI} has exceeded my expectations.

Assistant professor Dr. Julija Zarkova Atanasova, prosthodontist

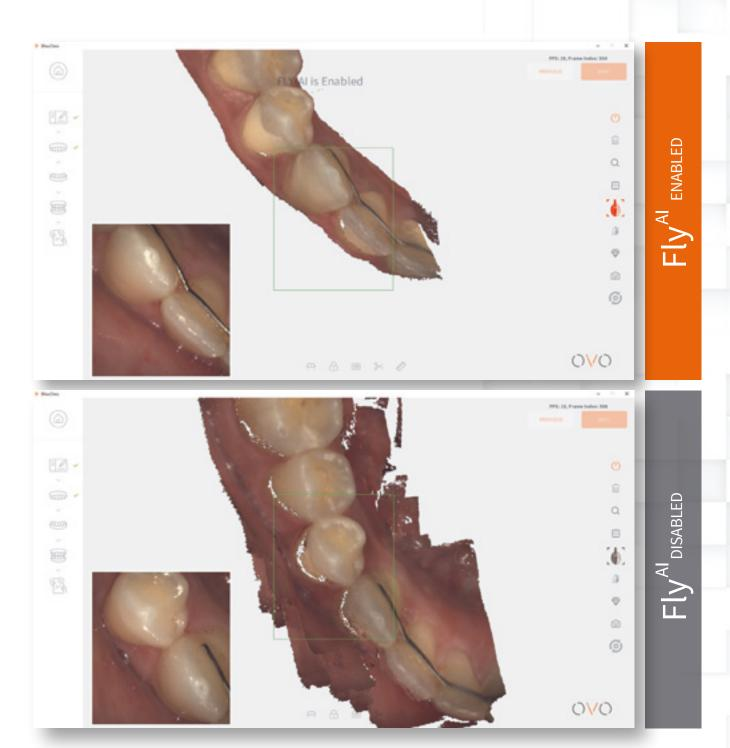


This is just awesome! Full credit to the R&D team at 3Disc! When I scan, the software ignores gloves, lips, tongue and cheeks from inadvertently being recorded. It makes life even easier with my 3DISC scanner!

Dr. Tanzeem Raees

So Fast. So Fluid. So Fly

- Meet Fly AI, the groundbreaking upgrade to our latest scanner, transforming how data seamlessly comes together.
- Fly Al is an exciting new feature designed to significantly reduce stitching errors, making it stand out from other scanners.
- The Fly Al engine is committed to making scanning easier and better for both beginners and experienced users.



Compactness, ergonomics and lightness are key features for me and for my patients' comfort.


Dr M. Nawwar BDS, ABOMS

 250_{times} autoclavable tips

360° rotation

With its 250-times autoclavable tips, 3DISC shows the quality of the material used in our scanner.

Scan Depth



3DISC's proven innovative technology, enhanced by its ergonomic and lightweight scanner, provides stability during the scanning sequence, allowing for constant precision results. Its 20mm scan depth will help you tackle low ridges and other more complicated scan areas.

 59_{sec} for a full arch scan

 $150_{g} \\ \text{smallest and lightest}$



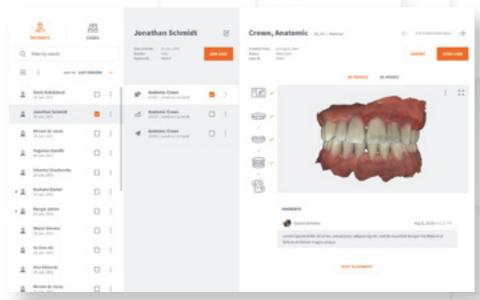
Never has clinic to lab communication been so easily integrated.

Elie El Choueiry, D.L.T

- Single click smooth communication between clinics and laboratories
- Flexible export options in multiple formats such as STL, OBJ, PLY
- Fully integrated open CAD/CAM systems (DWOS, exocad, etc)
- Possibility to export locally or through our dedicated HeronCloud platform

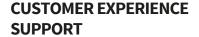
3DiscCloud

- Streamlined cases submission
- Sleek overview of cases and follow up
- Interactive messaging and discussion
- Backwards compatibility with legacy HeronClinic
- Available for all users and partners (labs)



We strive to give the best user experience

Gilles Heber Suffrin Group Customer Experience Director



Our customer support team, available by phone or email can access remotely your acquisition PC for a more efficient and effective support experience.

HERON IOS AND

HERONCLINIC SUPPORT:

Email: Support@3DISC.com

From 9 am to 18 pm CET

Phone: +33 1 42 25 73 98

From 9 am to 18 pm UTC-4

Phone: +1 800 570 0363

360° support service

TAILORED TRAINING

Customized in-office training options with additional virtual trainings available and self learning using our LEARNING ACADEMY

PROACTIVE CONFIGURATION

The Heron™IOS is custom configured to provide an enhanced user experience and continuous optimization

NO ANNUAL FEES

A one-time, all-inclusive payment. No additional licensing or case fees, plus FREE software updates.



3DISC, a global company

Beginning our journey in 2010, **3DISC** started off as a multi-disciplinary R&D team devoted to one mission: pioneering the digital dentistry landscape of tomorrow. After 8 years of intensive development, **3DISC** introduced their innovative and fully digital solution to the market: the **Heron™IOS**.

Today, **3DISC** is a privately-owned agile American manufacturer and global provider for IOS solutions, with headquarters based in the United States and France.

Our international team of diverse digital experts are committed to taking digital beyond by delivering relevant clinical benefits through inclusively digital solutions, specifically intraoral scanners. When dental clinics choose **3DISC**, they can trust our commitment to the continuous innovation of our solutions that will help bring simplicity to their workday and empower doctors to provide the highest quality treatment to their patients.



3DISC 365 Herndon Pkwy #18 Herndon, VA 20170, USA 3DISC Dental Connect 191, Av. Charles de Gaulle 92200 Neuilly-sur-Seine, France 3DISC 84, Donghwagongdan-ro, Munmak-eup, Wonju-si, Gangwon-do, KOREA 26365 **>**+33 (0)1 86 65 68 93 +1 800 570 0363 sales@3DISC.com

